

# The Oakleaf

**VOL.34** 

ISSUE 2

OCT 2014

### ILLINOIS QUILTERS INC. P.O. BOX 39 WILMETTE, IL 60091

### **WEBSITES:**

www.illinoisquilters.org www.illinoisquiltersinc.org www.illinoisquilters.com

### IN THIS ISSUE:

Raffle/member news pg 1
Lectures/workshops pg 2-5
Library/FAOF news pg 7
Workshop app form pg 6
Membership app pg 8-9
IQI Board/contacts pg 10

### **NEXT MEETING:**

Oct 9 (NOTE NEW DATE)
Gloria Dei Lutheran Church
1133 Pfingston Road
Northbrook, IL 60062
Doors open at 6:30 pm
Meeting begins at 7:00 pm

#### **NEXT WORKSHOP:**

Oct 10 (Barbara Eikmeyer) Gloria Dei Lutheran Church 1133 Pfingsten Road Northbrook, IL 60062

### **NEXT BOARD MEETING:**

Monday, Oct. 20 Wilmette Public Library

NOTE: There is no IQI meeting in November. But we welcome your help at the FAOF on November 6-9. See you there!

#### PRESIDENT'S LETTER:

WE ARE MORE THAN 20 MILLION STRONG! Quilters in America, that is. That's just one of the astonishing things I learned from "Why Quilts Matter: History, Art & Politics". I've just finished watching the last of this 9-part television series produced by the Kentucky Quilt Project. Linda and Barbara Feinberg added a copy of the series to our library last year, and if there's anyone who hasn't seen it yet, be sure to check it out. It's inspiring, informative, and surprising. A minor masterpiece, really.

As the series stresses, there are a multitude of reasons why quilts matter, but one of the most compelling came from Stacy C. Hollander, Senior Curator and Director of Exhibitions at the American Folk Art Museum in New York City. She pointed out that quilts are "one of the only absolutely unbroken chains of creative expression from the colonial period through the present." That certainly puts our work in lofty perspective!

The series runs more than 4 hours long and covers a wide range of topics – history, politics, myth, the marketplace, the role of guilds, the international quilt scene, quilt study and scholarship, collecting, and pricing. And of course that never ending question – "What is a quilt?"

Once more, I'm reminded how diverse and varied quilts and their makers are — and how well that diversity is represented among our members.

And speaking of members, I want to say thanks to Jim Pilarski for the paper piecing workshop he conducted this month. Great job, Jim. And great fun.

And thanks to Donna Derstadt for bringing us Micky DePre. I really enjoyed her program and trunk show — and especially her Saturday workshop. Next month Barb Eikmeier. Can't wait.

Randy Menakes

### Regarding the Fine Art of Fiber.....

### **Help spread the word!!**

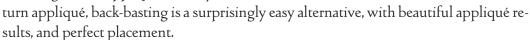
Each and every one of us can help "advertise" the show and boost attendance. If you are on Facebook, for example, please consider uploading a picture of your entr(ies) with a link to the Fine Art of Fiber (www.fineartoffiber.org), which will take people directly to the "front" page with all the dates, times, and (prior year) pictures. Please also consider sending out an email blast to your friends (they will be THRILLED to hear from you and see your work) with a picture of your entr(ies) and the show link, above.

Mark your calendar! October's IQI meeting is the SECOND Thursday of the month (Oct. 9th) at Gloria Dei (NOT Beth Hillel).

### **IQI 2014-15 LECTURES & WORKSHOPS**

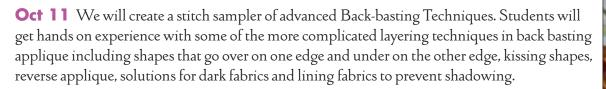
Oct 9 Barbara Eikmeyer Barbara is a quilt artist, author and teacher from Lansing, Kansas. We suspect you might like her when you visit her blog, "Barb's Favorites". Her favorites are quilts and pie. She's lived many places in the last 25 years, making new quilting friends with each military move. Friendship Exchanges have resulted in wonderful collection of friendship quilts. She will show examples and tell us stories of Round Robins, Row and Block Swaps, Puzzle Quilt exchanges, and Miniature Quilt Trades with over 100 tiny minis.





This workshop is great for beginners because she starts with the border, which is easier, single layer stitching, then in the afternoon switches to the layered sunflower. We highly recommend this workshop to anyone who has ever been curious about applique but intimidated by it. This one's for beginners – the first technique you

should learn. It's also for experienced stitchers who would like to add this technique to their repertoire of skills.



**Dec 4** (Rescheduled from this past January.)"War & Piecing: Confessions of a Quilt Mafia Daughter".In this funny and thought-provoking address, Mary Fons shares her path to quilting, inside stories from the heart of the quilt industry, and shares plenty of gorgeous quilts along the way.

Mary Fons is the creator of Quilty, a weekly online program launched in 2010 with New Track Media and serves as editor of Quilty magazine. She serves as co-host of "Love of Quilting" on PBS/Create with her mother, quilter and educator Marianne Fons. Mary's quilts are frequently featured in Love of Quilting Magazine, Quilty, and others. She lectures widely and teaches beginner quilter workshops, writes the monthly newsletter (The Cut Sew Press), and hosts the online special, "Quilt With the Stars." Her first book, "Quilts To Make Love Under" will be published this year.

Mary is a member of the Chicago Modern Quilt Guild and has a special place in her heart for rookie quilters because she learned how to quilt on national television.

Jan 8 Amy Walsh Amy is the oldest of six sisters, all taught to knit and sew by their mother and grandmother. Four years ago she and her friend Janine Burke co-founded Blue Underground Studios. With its creative headquarters in Chicago, Blue Underground has more than 30 patterns in print. Their patterns give quilters a chance to play with color and have fun. Amy says "Even weekend quilters can get them done. There are no tiny triangles, just straightforward pieces. Life today is busy, busy, and we know it. A creative outlet is very important for a well-rounded life, and we are doing our part."



Thursday's lecture is "Color Confidence". She will focus on color psychology, identifying your favorite colors, living with color, choosing a color palette, and sources of color inspiration.

Jan 9 How many of you own a Blue Underground pattern? How many of you own a Blue Underground kit? How

many would like to? Friday's workshop is for you! It's called "Creating a Blue Underground Masterpiece". In this 6-hour workshop you will bring your pattern and kit, and Amy will walk you through all the steps -- she will talk color theory, choosing fabrics, piecing / cutting, piecing with silk fabric, and batting/thread choices. A class where everyone is using a different pattern is really fun. Both Amy and Janine will present the workshop.





Jan 10 UFO Day. Continue creating your Blue Underground Masterpiece or work on your own projects. Open Sewing - No instructor

Feb 5 Teri Tope "Story of a girl with a checkered past, and a future in pieces". Teri is an internationally recog-



nized teacher and lecturer whose motto is "Well behaved women seldom make history, so let's make a little history." Her quilts have been exhibited in shows across the United States and in Japan, winning multiple awards. Her quilts and patterns have been published in Quilter's Newsletter Magazine, Quilter's Quarterly, The American Quilter, Keepsake Quilting and Clotilde.

The author of "Applique in Reverse", she has designed over 35 patterns for her company, Material Girl Designs.

**Feb 6** "Amusing Fusing", a full day workshop on machine appliqué where Teri will share her technique to create fused machine appliqué. Teri is known for her one on one teaching and entertaining classroom style. You will have a wonderful day and learn a very useful appliqué technique. Plus you'll be able to go home and make a "Housework makes you ugly" piece to hang in your kitchen or give as a gift.



**Feb 7** We will learn Teri's technique to create beautiful reverse appliqué, using the cone flower block from her book (orange one). This is a second very useful applique technique, and if you have any interest in applique at all, you won't want to miss this chance to learn this technique from a master.



March 5 Jaquie Gering Her favorite color is orange, and she loves salt and vinegar potato chips.



She lives on the outskirts of the loop in Chicago. She's been sewing all her life, but discovered quilting in 2008 and has been obsessively making quilts ever since. Her blog name comes from the Tallgrass Prairie which is near her former Kansas home.

Jacquie is a leader in the modern quilting movement. She serves on the Board of Directors of the National Modern Quilt Guild and is one of the founding members and former president of the Kansas City Modern Quilt Guild.

In her lecture "Quilting Modern: Honoring Tradition" Jaquie shares her journey from being a maker, to being a quilter, and now a modern quilter, designer and author. Jaquie tells about her Mennonite roots, family influences in her work, and shows us through her quilts how she has developed her unique voice in modern quilting. Learn what makes a quilt modern from one of the leaders of the modern quilting

movement.

March 7 "Log Cabin - Modern Makeover" Learn how to take the traditional log cabin block and give it a modern twist through improvisation. Choose to make one of these three quilts, or take the technique where you want to go and make your own version of a modern log cabin quilt. Ten variations of the log cabin block will be shared in class.



April 2 Annie Unrein of Patterns by Annie and ByAnnie.com, has been designing patterns and teaching



since 2000, with a focus on practical and useful projects. Annie is the creator of Soft and Stable, an innovative product designed to add body, stability, and a professional finish to purses, bags, home dec. items. In her lecture "Crazy for Bags" she will treat us to a trunk show of appealing items, then tell us how to make them look great. She will give us tips and techniques for using Soft & Stable, as well as how to professionally install zippers and hardware in the "bags" of our choice.

**April 3** We will have two half-day workshops, each making a custom, practical item for ourselves or a gift — or to donate to the Silent Auction or sell in the Boutique. You can take one or both. Just bring fabric. Annie will have a "Just add fabric" kit with everything else you need that you can purchase on the spot.





### **May 7 Jonathan Riddle** We would all be proud to have a son like Jonathan.

When his Mother died in 1999, he inherited a collection of over 120 quilts. Several date back to the 1800's with many done between 1900-1940. His mother, Verna B. Riddle, was a librarian by education, regularly cataloging and documenting the world around her. She began early in life collecting hand-sewn quilts and researching their origins. Most of the quilts were inherited, Jon said, sewn by others and given to Verna, who cataloged every quilt, tagging each with information about the quilt with a handwritten note. "Her home was like a museum; it was phenomenal," said Jon.



To honor her, he will first acquaint us with her background, then read the same brief historical presentation she used to give on quilting and its history. Finally, he will show many of her quilts and read the details she meticulously recorded.

May Workshops will be Open Sewing/UFO Sessions.



Karen Combs began quilting in 1973. She has a degree in li-





brary science and has worked at many state, city and school libraries before finding her calling as a professional quilting instructor, writer and designer. Her quilts are known for taking a traditional pattern and giving it her own unique "twist." Karen is intrigued with quilts of illusions and has been design-

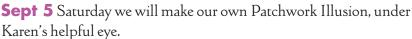
ing quilts with a 3-D look for several years. Karen is the author of five books, and her work has been published in several magazines as well

as exhibited nationwide. Nominated for Teacher of the year three times by Professional Quilter Journal, Karen travels nationwide to teach her techniques and meth-

ods, and you may have seen her on one of several TV quilting shows.

She will lecture on Quilts of Illusion, and teach us how to make our own in two workshops.

**Sept 4** Friday we will cut and paste to learn how to create transparency in our quilts.







### IQI Workshop Registration Form for 2014/15

Name:				_
Phone:	E-mail address:			_
Non-members only:				
	Address	City	St.	Zip

For each workshop, please circle the Member or Non-Member Price. Total amount remitted with each form should be the total of all circled amounts.

Date	Workshop Title	Member	Non-Member
9/5/14	Paper Piecing Workshop	25.00	35.00
9/6/14	Pieced Hexie Buffet Book required (available at a discount from instructor)	45.00	55.00
10/10/14	Back Basting Workshop	45.00	55.00
10/11/14	Back Basting – Beyond the Basics Kit fee: \$5.00	45.00	55.00
1/9/15	Blue Underground Masterpiece	45.00	55.00
1/10/15	UFO Workshop	15.00 Pay at the door	25.00
2/6/15	Amusing Fusing Machine Applique Pattern fee: \$10.00	45.00	55.00
2/7/15	Applique in Reverse	45.00	55.00
3/7/15	Log Cabin - Modern Makeover	45.00	55.00
4/10/15	iCase Just add fabric kit \$15-17 depending on size	25.00* *45.00 for both	30.00** **55.00 for both
4/10/15	Project Bag Just add fabric kit: \$20.00	25.00* *45.00 for both	30.00** **55.00 for both
4/11/15	A Place for Everything Just add fabric kit: preorder on-line by 3/25	45.00	55.00
5/8/15	UFO Workshop 9 am-5 pm	15.00 Pay at the door	25.00
5/8/15	UFO Evening Session 6 pm-10 pm Includes pizza dinner	10.00 Pay at the door	20.00
5/9/15	UFO Workshop 9 am-4 pm	15.00 Pay at the door	25.00
9/4/15	Transparency Handout fee: \$2	45.00	55.00
9/5/15	Patchwork Illusions Kit fee: \$16 includes handouts & templates	45.00	55.00
	TOTAL AMOUNT DUE:		

Supply lists available on the IQI website: www.illinoisquilters.com

Bring a completed form with check or cash to a monthly meeting or send completed form with a check payable to IQI to:

Sarah Schneider 705 Lincoln St. Glenview, IL 60025 847-729-3919

Refunds are available up to 30 days in advance minus a \$5 per-workshop-day handling fee. Requests for refunds must be in writing and sent to workshop registration coordinator.

### Service/Friendship

We are excited to have Service Saturdays back. Here is the schedule:

Nov 15	Feb 21	June 13
Dec 13	Mar 14	July 11
Jan 17	Apr 18	Aug 15

At the September meeting, 60 preemie quilts and 3 cuddle quilts were turned in. **GREAT JOB, IQI MEMBERS...** 

# LOOKING FOR AN IMPORTANT WAY TO HELP OUT THE GUILD WITHOUT GETTING OVERWHELMED WITH THE WORK? Look Below.

And call Sue DiVarco immediately.

We need a 2015 Raffle Quilt Travel Coordinator or Committee to divide the tasks beginning in January.

Here is a brief job description of each job.

- **Travel Coordinator** contacts other local quilt guilds to schedule visits to show the quilt and sell raffle tickets. Enlists members to visit guilds, via the OakLeaf and announcements.
- Quilt Festival Rosemont Coordinator submits online application requesting a free booth at the show and enlists members to volunteer to white glove at the show or be ticket sellers at our booth.

Show dates: March 26th, 27th & 28th, 2015.

Sewing & Quilt EXPO in Schaumburg
 Coordinator submits online application requesting a free booth at the show and enlists
 member volunteers to ambassador or be booth
 ticket sellers.

## Show dates: April 9th, 10th and 11th, 2015 THIS POSITION HAS BEEN FILLED!

• **Raffle Ticket Coordinator** distributes tickets from members and collects proceeds.



### **FAOF / SILENT AUCTION**

The forms are in, the august Selection Committee has met, selections have been made and ACCEPTANCE LETTERS ARE IN THE MAIL! This year's letters will tell you the disposition of EACH quilt entered, so there is no confusion as to what to bring to the Gardens on Thursday, November 6, between 9 and 10 am. So.... on the off-chance that not everything you entered was actually finished at the time of submission, get cracking!

### Have you signed up to Volunteer?

All show participants are required to volunteer during the show. Please go to the FAOF table (or contact Edrene Heiss, keeper of the forms) and sign up to volunteer ASAP.

Wait – you didn't get anything submitted? (why not?) No problem, we still hope you will volunteer to help at the show. That way you get a really close look at everything everyone else submitted to give you more ideas for next year. Thank you, and we are SO looking forward to seeing your work!

-- Melanie Anderson and Edrene Heiss

### **Library News**

We have recently purchased 8 new books to add to our circulating IQI Library collection:

Freestyle Machine Embroidery: techniques and inspiration for fiber art / Carol Shinn

The Quilting Arts Book / Patricia Bolton

The Quilter's Applique Workshop: timeless techniques for modern designs / Kevin Kosbab

Vintage Quilt Revival: 22 modern designs from classic blocks / Katie Blakesley; Lee Heinrich; Faith Jones

**Deploy That Fabric:** 23 Sewing Projects Use Military Uniforms in Everyday Life / Jen Eskridge

A Baker's Dozen: 13 quilts from jelly rolls, layer cakes, and more / Karen Costello Soltys

The 1718 Coverlet: 69 quilt blocks from the oldest dated British patchwork coverlet / Susan Briscoe

New Ways with Jelly Rolls: 12 reversible modern jelly roll quilts / Pam Lintott; Nieky Lintott

The next "Library" meeting will be on January 8, 2015 when we are back at Beth Hillel. All books checked out in September will be due then. *Please don't bring books until January as we won't have easy access to the book cabinet.* 

Linda Feinberg, Barbara Feinberg, Judy Maffris



### Illinois Quilters, Inc. P.O. Box 39, Wilmette, IL 60091-0039

### MEMBERSHIP APPLICATION 2014-2015

### Membership Directory Deadline: September 15, 2014

- Directory listing is essential for Fine Art of Fiber participation --

please PRINT clearly:	today's date
name (as you want on name badge & in directory)	
address	
	state ZIP
preferred phone: ()	secondary phone: ()
e-mail address* to receive Oak Leaf	
(ok t *NOTE: for <u>Oak Leaf via <b>regular</b> mail</u> add \$10.0	o use my email, but please don't print it in the directory:)  00 below.
•	**********
	renewing returning after absence
FEES: \$50 (from 7/1/14) or \$45 (thr \$10 (if OakLeaf should be pr (additional donation) Librar (additional donation) Guild Total: \$ paid by cash / check #	rinted and mailed to you) ry Fund Community Service supplies
• • •	ectively only with everyone's help. Four hours of coose activity area/s where you might like to help:
board ( I would be willing to serve) demonstrate a technique – explain on pg Fine Art of Fiber show/boutique host a speaker in my home host at a workshop help at library table at meetings help at membership table at meetings nominating committee for next board	potluck help, Dec. &/or June mtg. challenge project for members quilt-in (members' weekend retreat) raffle quilt (help make) raffle quilt (help show at other guilds) service projects - in a group or at home

### Demonstrations / Mini-workshops

From time to time we have a program sharing the skills and wisdom of our members. If you would like to be an instructor at such a meeting, please describe what you would like to share:				
Business Owners				
ess that sells quilts or quilting-rectory. Please provide this info	elated products you may be listed under rmation:			
1	hours			
city	stateZIP			
L or email				
es offered)				
nal Quilting Services and R lated services in the Professiona rour text and check your specials r documentation that support an	al Services section* in the guild ties below. Submit with this			
craft showsdemonstrationslecturespiecing	quilting by machinequilt photographyquilt repair			
	Business Owners  ess that sells quilts or quilting-rectory. Please provide this information city  city  city  and Quilting Services and Related services in the Professions our text and check your specials adocumentation that support and craft shows  demonstrations			

<sup>\*</sup>NOTE: This notice appears in the directory: "This section of our publication is provided as a free service to our members. As such, IQI, its officers, agents and representatives are not able to verify nor can we be responsible for the representations made in the advertisements. You should determine the accuracy of the representations, the credentials of the advertisers, as well as the quality of the services or goods before making purchases."

### **IQI Board Members**

President Randy Menakes

president@illinoisquilters.com

VP Programs Donna Derstadt
VP Contracts Kathy Grumm

Treasurer Wendy Allenberg

Secretary Susan Grum
Membership Chris Deering

Chris Deering
Miriam Eisenberg

membership@illinoisquilters.com

Oak Leaf Editor Linda Howard

info@illinoisquilters.com

Fine Art of Fiber Edrene Heiss

**Melanie Anderson** 

Workshop host Nancy Haney
Workshop reg. Sarah Schneider

workshops@illinoisquilters.com

Member at Large Anne Goldberg

### **Committee Chairs**

Library Barbara Feinberg

Linda Feinberg Judith Maffris

library@illinoisquilters.com

Service/Friendship Lynn Bradburn

**Diana Burrows** 

Quilt-In Ellen Pomes

Martha Ross-Mockaitis

2014 Raffle Quilt Sue DeVarco
2015 Raffle Quilt Mary Meyers
Publicity Mary Meyers
Website Ellen Pomes

info@illinoisquilters.com

Challenge Quilt Katie Ordover

# Mulberry Ct Temple Ln Nina Ave Big Tree Ln Glenview Rd Frontage Rd 51 ag 15 ag 15 ag 15 ag 16 ag 17 ag 18 ag 19 ag

### **NEW MEETING TIME:**

Our monthly IQI meetings will begin a half-hour early this year. Doors will open at 6:30 PM, and the meeting will begin at 7:00 PM. The speaker portion of the meeting will begin at 8:00 PM.

If you were able to attend the September meeting, how did you like the change in format? (The OakLeaf editor liked it>)

In addition to the programs and workshops, your help is needed at the FAOF, or at the Friendship/Service meetings, or with the raffle quilt.

Please remember that your volunteerism is what makes a strong quilt guild.

And it's fun.

Dundee Rd (66)

Under Ter

Woon Hill Dr

Shanno

Gloria Dei

Beth Hillel 9