

ILLINOIS QUILTERS INC. P.O. BOX 39 WILMETTE, IL 60091

#### WEBSITES:

www.illinoisquilters.org www.illinoisquiltersinc.org www.illinoisquilters.com

#### IN THIS ISSUE:

FAOF news	pg 1
Lectures/workshops	pg 2-4
Workshop application	pg 5
Quilt-In application	pg 6
Membership/Library	pg 7
Membership app	og 8/9
IQI Board	pg 10
NEXT MEETING:	
Dec 3 (Pot Luck)	
Gloria Dei Lutheran C	hurch
1133 Pfingsten Road	
Northbrook, IL 60062	
Doors open at 6:00 pm	

Dinner begins at 6:30 pm

#### NEXT WORKSHOPS

Jan 8 & 9 (UFOs) Gloria Dei Lutheran Church 1133 Pfingsten Road Northbrook, IL 60062 **NEXT BOARD MEETING:** 

Monday, Jan 11, 7:15 pm Levy Senior Center 300 Dodge Ave. (at Mulford) Evanston, IL



## Thanks to all the IQI members who gave of their time and talent at the Fine Art of Fiber!

If you produced an outstanding quilt for the show, or something for the silent auction... If you "white gloved" it... or sat at the Educational Table... or chaired the event... or set up... or took down... or sold beautiful items at the boutique... or made that stellar raffle quilt... or took the quilt to different guilds... or bought and sold raffle tickets... or attended FAOF meetings... or volunteered in ANY capacity... you are appreciated.

Thank you, thank you!

# Join us at the December Potluck for some fabulous food!

If your last name begins with S-Z, bring an appetizer. If your last name begins with L-R, bring a main dish or salad. If your last name begins with A-K, bring a dessert.

Doors open at 6:00 p.m. Dinner begins at 6:30p.m.

## IQI 2015-16 LECTURES & WORKSHOPS

Jan 7 Erica Jarrett Erica Jarrett has been sewing and antiquing most of her life. She fell in love with quilting when she was newly married, and made a sampler quilt in peach and green, sewn by hand using templates and hand quilted. She has made countless quilts in many techniques since, but her favorites are always traditional style quilts with modern twists. One of her quilts was juried into Paducah a number of years back, a traditional red and green border style quilt.

Come listen to Erica as she shares her collection of 50 doll quilts spanning 1850's to the 1950's and learn what clues to look for when determining when quilts were made. Whether it is the color (peach and green!), the pattern used, the fabric choices or even the type of construction, all these will help identify an era for quilts. And doll quilts themselves have wonderful stories to tell about who made these charming little gifts for treasured young girls to play with, whether made by a grandmother, a mother or a young girl just learning to sew.

#### Jan 8 UFO Workshop (You need to sign up for UFO Workshops)

#### Jan 9 UFO Workshop

**Feb 4 Sara Lawson** *www.sewsweetness.com* Sara started designing free bag sewing patterns for Pellon Projects, in late 2011. They include detailed instructions and step-by-step photos. Her book, *Big-City Bags*, was published by Martingale in 2013. In 2012 she wrote 26 bag patterns, in 2013 she wrote 22 bag patterns, and this year is working on her second bag sewing pattern book.

"My love for sewing has truly brought me out of my shell. I have always been a shy person, but now I feel confident in myself and in my sewing abilities, and I can now do things that I never in my life would have imagined that I would be doing."

She will do a trunk show and interfacing lecture and will provide one interfacing charm pack (11 interfacings) for each person attending

plus a handout. Books and patterns will be available for purchase.

**Feb 6** Learn how to make the Appaloosa Bag. This medium size bag has accordian dividers on the inside, so you can easily find all your "stuff". Everything is straight seams, making this an easy sewing project. See how cool it looks with different fabrics.





Mar 3 Barb Raisbeck *quiltsbybarb@tds.net* Barb is the owner and operator of Quilts by Barb. She does machine quilting, custom designs quilts for cus-

tomers and sponsors a Quilt Retreat Getaway Weekend each fall. Barb has won a number of awards with her quilts and for machine quilting on her customers' quilts. Her specialty is working with her own hand dyed fabrics and scrappy quilts. Why use only one red when ten is so much better! Barb's lecture "Hand-



some in Hand Dyes" will feature projects she has made using her own hand dyed fabrics, over dyed fabrics and commercial fabrics.

**Mar 4** Squarey Quilts.In its most basic form, the Squarey quilt is very simple, but has a great look. You'll be in charge of how simple or complex your Squarey quilt will be. Start gathering lots of scraps and fat quarters in the color scheme of your choice.

Mar 5 Broken Paths is made using a free form cutting technique. This makes each piece unique. We are going to be working on a table runner or wall hanging in class that finishes to approximately 16" X 54". The technique may be adapted to make a quilt in any size. You can also change the shape if we want! We are using hand dyed fabrics for our projects. These give a very modern feel that will go with all décor. Each participant will choose from a large selection of Quilts by Barb's hand dyed fabrics for the class.

Apr 7 Pat Speth www.patspeth.com Pat Speth began quilting in 1988 when she purchased a wool quilt batting from her Grandmother's auction. "I checked out a stack of quilt books from the library and fell in love with the patterns and designs, I knew I could not stop with just one quilt."Her lecture/trunk show, Nickel Quilts - Five Inch is a Cinch - How Nickel Quilts Are Created - is sure to get quilters fired up about using 5" squares of fabric. She brings a great assortment of quilts from her collection and focuses on the blocks in the quilts and simple components they are made from.

It's scrap quilt making at its best-20 stunning quilt patterns in a rainbow of gorgeous colors, an all new approach to making scrap quilts that sparkle. Start by cutting 5" squares from your stash fabrics. Once you have your stack of squares, half the work—the cutting—is done.

Apr 8 Small Wonders —8 quilts to make featuring: Tillie's Treasures, All That Glitters, Butterfly Waltz,

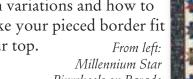
Star and Hourglass and more! Once you start with these units you won't want to stop. Simple sewing and cutting techniques will turn your 5" squares into these remarkable units with-

out cutting any triangles or working with bias.

Apr 9 Picket Fence — 5 Quilts to Make Featuring Millennium Star, Chesapeake The picket fence unit is

made with the sew & flip method. No triangles to cut or bias to work with. Pat will have handouts with design variations and how to make your pieced border fit your top.

> Pinwheels on Parade Dawn to Dusk (See her website for other Picket Fence quilts).












#### May 5 Linda Brodine www.quilt-stories.com "Gramma Please Tell Us A Story!"

Beginning in the late 1990s, Linda collaborated with her mother and illustrator, Blanch Labedz, to publish a collection of children's stories inspired by the countless improvised tales Linda shared when her grandchildren were youngsters. Quilt-Stories were born when Linda's original stories were translated into family heirloom quilts and illustrations that were published together in "Gramma, Please Tell Us A Story!" in early 2012. Combining the Arts—writing, drawing and quilting— is sure to tickle your imaginations and encourage you to get started on a project that brings two or more art forms together!

It is so exciting to know that when Linda joins us, she will have three volumes of quilt stories published. She will offer them for sale and happily autograph!

May 6 UFO workshop

May 7 UFO workshop



#### **Regarding Workshops:**

Please feel free to invite friends from other guilds or non- IQI members to workshops. Contact Sarah Schneider if anyone is interested.

Hostesses are needed for all the workshops for this coming year. Please contact Nancy Haney at pctnan@interaccess.com or call 847-692-6274.The good news? Hostesses get to attend a free future workshop for every workshop they hostess!

UFO days in January 8th and 9th must register in advance.

There is a change in Sara Lawson's February workshop. It is now the Appaloosa Bag -new- and just back from her pattern testers! See photos on page 2. It will be a wonderful project. February 4 lecture and 6th workshop.

## IQI Workshop Registration Form for 2015/16

Name:			
Phone:	E-mail address:		
Non-mem	bers only: Address		
For each work	Shop, please circle the Member or Non-Member Price. Total amoun		uld be the total of all circled amounts
Date	Workshop Title	Member	Non-Member
9/4/15	Transparency Handout fee: \$2	45.00	55.00
9/5/15	Patch <del>work Illusions</del> Kit fee: \$16 includes handouts & templates	45.00	55.00
10/2/15	Fabric BOWL-ing	45.00	55.00
10/3/15	String Star	45.00	55.00
1/8/16	UFO Workshop 9 am-4 pm Sign up in advance	15.00	25.00
1/9/16	UFO Workshop 9 am-4 pm Sign up in advance	15.00	25.00
2/6/16	Peas and Corn Lunch Bag	45.00	55.00
3/4/16	"Squarey Quilts"	45.00	55.00
3/5/16	"Broken Paths"	45.00	55.00
4/8/16	Small Wonders	45.00	55.00
4/9/16	Picket Fence Units	45.00	55.00
5/6/16	UFO Workshop 9 am-4 pm Sign up in advance	15.00	25.00
5/7/16	UFO Workshop 9 am-5 pm Sign up in advance	15.00	25.00
	TOTAL AMOUNT DI	JE:	

Supply lists available on the IQI website: www.illinoisquilters.com

Bring a completed form with check or cash to a monthly meeting or send completed form with a check payable to IQI to: Sarah Schneider, 705 Lincoln St., Glenview, IL 60025 847-729-3919 Refunds are available up to 30 days in advance minus a \$5 per-workshop-day handling fee. Requests for refunds must be in writing and sent to workshop registration coordinator.

### Illinois Quilters, Inc. QUILT-IN REGISTRATION FORM

#### January 22, 23, 24, 2016

#### Techny Towers Conference Center, 2001 Waukegan Rd. Techny, IL

Name				
Address				
Phone		E-r	mail	
Weekend co	st per person,	including 4	meals:	
(Add \$25 to m received for sp Note: There ar	ember cost show baces available s e a limited num w if you need sp	wn. Non-memb starting Decemb ber of single ro	<b>70 in a single.</b> Non-member of IQI? ber registrations will be processed in the orc ber 1st) boms, for which medical reasons carry prior odations:	
/		iull amount) :	secures your reservation. Bring your	
check payable	to IQI and this	form to an IQI	meeting or mail them to: Georgia Cibul, 60093. Balance is due January 11, 2016.	
l prefer a	single	double	triple and will be rooming with	
Note: We can ac	commodate mutual	rooming choices	when deposits are received from all parties for that	

Note: We can accommodate mutual rooming choices when deposits are received from <u>all</u> parties for that room. If no roommate is listed, we will match you.

Please indicate any food allergies or nutritional requirements so Techny can accommodate you.

You will be assigned a specific snack to bring in a letter which will be at the January IQI meeting or mailed to you if unable to attend.

We will also be asking for a few irons and ironing boards for general usage at that time.

#### Workshops:

The following (free) workshops will be given during the weekend. Please indicate which workshop you would like to take. Supply lists and/or further instructions to come in January.

Your choice(s) (check below)	Day/Time	Workshop	Teacher(s)
	Fri.pm and Sat. am	Anniversary Quilt (add \$5 pattern fee)	Jan Aaron
	Sat. pm	Hawaiian Applique	Alice Hutchinson and Fran Dmytro
	Sat. am/pm	The Place for Everything Bag	Sue Sweeney

Questions? Call Georgia Cibul 847-441-5678 or e-mail her: hgcib@comcast.net

Now that the FAOF is behind us for another year, we can concentrate on the QUILT-IN! There is still available spaces and non-members can attend at this time. We have 3 workshops offering all kinds of projects and ways to improve your skills.

So...think about the ways IQI can be your source for inspiration, fellowship and a way to serve.

And when it involves fun, the Quilt-In is at the top of the list! The registration form is on the website or in the OakLeaf. Or contact Georgia Cibul ASAP!



orize, tools, and more. A double-slide zi



Here are the remaining dates for Service. We have decided not to have Service Saturdays in December or January. We will start-up again in February. Here are the dates:

2/20, 3/19, 4/16, May-no service meeting, 6/11.

## Membership Directories!!

The membership directories were available at the October meeting. If you didn't get yours then, we'll have them again at the December pot-luck dinner. Stop by the membership table and get your directory and door prize raffle tickets!

Chris Membership Co-chair

The December Potluck will be held at Gloria Dei on December 3rd. I will need volunteers to help set up at 5:30 p.m. and clean up afterwards. Please call Esther Behnke (847-498-4178) if you can help out.



## Illinois Quilters, Inc. P.O. Box 39, Wilmette, IL 60091-0039

## MEMBERSHIP APPLICATION 2015-2016

Membership directory Deadline: September 15, 2015 -Directory listing is essential for Fine Art of Fiber participation-

Please PRINT clearly			Today's da	te:
Name				
(as you want it on name badge	& in directory)			
Address				
				Zip Code
Preferred phone #		s	econdary p	hone #
Email Address* to receive	OakLeaf nev	vsletter		
				t please don't print it in directory)
*NOTE: for OakLeaf newslo	etter via sna	il mail, add \$	10.00 belov	N.
				********
Please indicate whether yo	ou are: NEW	** to IQI	renewin	g returning after absence
-				
		6/30/15) or 1		
	. 0	f should be p		
			inted & m	aneu
	ary Fund (op			
TOTAL paid	by cash	/ check #	‡	
*****	*********	********	*******	*************************
IQI is a volunteer organizat	tion and ope	erates effectiv	ely only wi	th everyone's help. Four hours of service
a year is a suggested share	. Please cho	ose activity a	reas where	you might like to help:
Board (I would be w	illing to serv	/e)	Pot	uck help, Dec. and/or June meeting
Demonstrate a tech	nique (explain	on page 2)	Cha	llenge project for members
Fine Art of Fiber sho	ow/boutique	2	Quil	t-In (members' weekend retreat)
Host a speaker in m	y home		Help	o make raffle quilt
Host at a workshop			Help	o show raffle quilt at other guilds
Help at library table	at meeting	5	Serv	vice projects-in a group or at home
Help at membership	o table durin	g meetings		
Nominating commit	tee for next	Board		

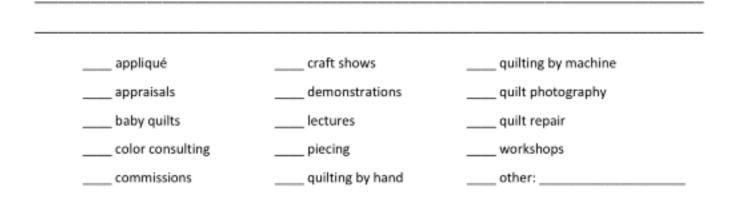
#### Demonstrations / Mini-Workshops

From time to time we have a program sharing the skills and wisdoms of our members. If you would like to be an instructor at such a meeting, please describe what you would like to share:

	Business owners	
	a have a business that sells quilts or q e guild membership directory. Please	
Business Name:		Hours
Address	City	State Zip
Telephone	URL or email	

#### Professional Quilting services and Related Activities

As a member, you may list your quilt-related services in the "professional Services" section\* in the guild membership directory. Please provide your text and check your specialties below. Submit with this completed form a copy of credentials or documentation, such as certification, that supports any claims.



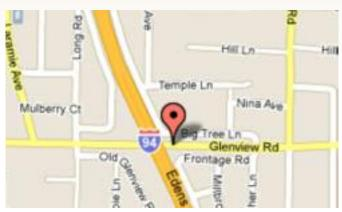
**NOTE:** This notice appears in the directory: "This section of our publication is provided as a free service to our members. As such, IQI, its officers, agents and representatives are not able to verify nor can we be responsible for the representations made in the advertisements. You should determine the accuracy of the representations, the credentials of the advertisers, as well as the quality of the services or goods before making purchases."

#### **IQI Board Members**

President	Randy Menakes president@illinoisquilters.com
VP Programs	Kathy Grum
VP Contracts	Martha Ross-Mockaitis
Treasurer	Marilyn Nance Roberta Levin
Secretary	Anne Goldberg
Membership	Chris Deering Miriam Eisenberg membership@illinoisquilters.com
Oak Leaf Editor	Linda Howard info@illinoisquilters.com
Fine Art of Fiber	Edrene Heiss Melanie Anderson
Workshop host	Nancy Haney
Workshop reg.	Sarah Schneider workshops@illinoisquilters.com
Member at Large	Esther Behnke

#### **Committee Chairs**

Library	Barbara Feinberg Linda Feinberg Judith Maffris library@illinoisquilters.com
Service/Friendship	Lynn Bradburn Diana Burrows
2016 Quilt-In	Georgia Cibul
2015 Raffle Quilt	Mary Meyers
Publicity	Mary Meyers
Website	Ellen Pomes info@illinoisquilters.com
Challenge Quilt	Katie Ordover
Quilt In	Georgia Cibul Anne Hart Linda Howard Diane Capitani Jan Aaron



Note: The OakLeaf editor published the wrong cookie recipe in the November issue. So here is the correct one:

## Madison Bus Trip Chocolate Chip Cookies

2/3 cup shortening (part butter or margarine)
1/2 cup granulated sugar
1/2 cup brown sugar (packed) or 1/4 cup brown sugar/Splenda mixture
1 egg
1 tsp. vanilla
1 1/2 cups all-purpose flour
1/2 tsp. baking soda
1/2 tsp. salt
1/2 cup chopped nuts (or 1/2 cup dried cherries)
1 6 oz. pkg. semisweet chocolate morsels (1 cup)

Heat oven to 375°. Mix shortening, sugars, egg, and vanilla thoroughly. Sift flour. Stir dry ingredients together. Blend in to shortening mixture. Add nuts (or cherries) and chocolate. Drop by rounded teaspoonfuls on to ungreased baking sheet, about 2 " apart. Bake 8 - 10 minutes until delicately browned. Cookies should still be soft. Cool slightly before removing from baking sheet. Makes about 4-5 dozen cookies



**Beth Hillel**